# Selecting the correct Invacare sling size

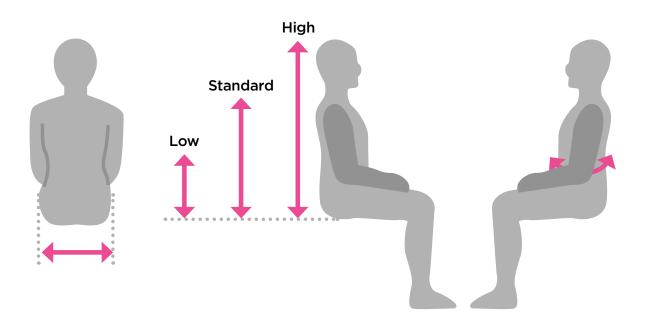


Knowledge bank



# Selecting the right size

To select the correct sling size, the most important measurements are the hip width and back height in the sitting position. For slings with belts, the waist circumference is important, too.



# Invacare Slings sizes and safe working load

••••••						
► Size	XS	S	М	L	XL	XXL
Safe Working Load	200 kg	200 kg	200 kg	200 kg	250 kg	300 kg

The client's weight needs to be considered mainly for the sling's maximum safe working load. It's inferior to indicate the right sling size.

If no head support is needed, the correct back height is from the lower back until the shoulder/ neck. With the need of head support the measurement needs to include the head, too.

▶ If the sling is too big, the client may slip out. If the sling is too small, the client may still slip out, particularly with less body control. It could also exasperate the client's medical condition. When selecting a size, if your client is in-between sizes, having a slightly smaller sling, could keep your client more secure. Some medical conditions such as stroke, orthopedic conditions, amputations or certain wounds may affect sling choice.

## Measurements

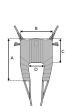
One of the most important factors to perform a safe transfer is the match between hip/trochanter width and and the measurement of the sling's opening between the leg support. If between sizes the smaller size may keep the client more secure.

#### Invacare Slings with divided legs

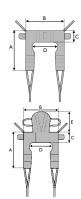
Universal family with regular opening		XS	S	м	L	XL	XXL
	Α	820	850	920	950	970	
Universal Low	В	700	800	935	1075	1140	
Universal LOW	С	280	350	375	405	405	
	D	365	410	480	575	730	
	Α	965	1000	1085	1180	1240	
Universal Standard	В	800	915	1050	1095	1240	
Oniversal Standard	С	405	510	560	585	590	
	D	365	410	480	555	720	
	Α	1040	1080	1425	1555	1600	1650
Universal High	В	740	845	1000	1120	1190	1285
Oniversarright	С	615	770	900	1000	1000	1000
	D	310	350	375	450	570	600
	Α	1335	1385	1510	1580	1590	
Universal High Plus	В	500	570	660	740	850	
Oniversaringit Flus	С	705	880	935	970	970	
	D	305	345	455	565	630	

Small opening		XS	S	м	L	XL
	Α	1060	1100	1160	1360	1510
Amputoo	В	815	930	970	1230	1360
Amputee	С	390	490	520	570	600
	D	285	320	355	410	500
	Α	1105	1130	1200	1270	1360
	В	710	760	800	860	950
Fooy Fit	С	590	630	675	720	760
Easy-Fit	D	150	185	235	245	255
	Е	170	180	190	210	210
	F	120	150	195	215	225

Wide opening		XS	S	м	L	XL
	Α	840	870	950	1020	1100
Dress Tailating Law	В	620	710	800	900	1080
Dress Toileting Low	С	160	200	230	230	270
	D	380	430	495	600	760
Dress Toileting High Same dimensions as Dress Toileting Low plus "E"	E	400	400	465	465	465





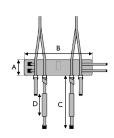


#### Invacare Slings with undivided legs for full body support

Comfort Family		XS	S	м	L	XL	XXL
	Α	870	960	1020	1160	1170	1200
Comfort Standard &	В	970	1050	1170	1290	1330	1395
Comfort in Situ	С	505	550	610	675	745	820
	D	940	1000	1050	1110	1275	1340
	Α	1040	1150	1395	1445	1460	
Comfort High	В	970	1050	1170	1290	1330	
	С	510	550	610	675	745	
	D	960	1020	1160	1280	1470	

### Vest for Standing and Walking Training

		XS	S	м	L	XL
Standing Transfer Vest	Α	150	150	180	180	180
	В	750	850	950	1050	1200
Groin Band	С	-	850	-	950	-
	D	-	300	-	350	-

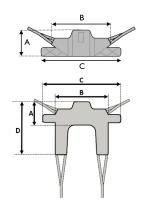


#### **Transfer Support**

		S	L
Linkt Turnefer Current	Α	930	1120
Light Transfer Support	В	120	120

#### Invacare Slings for standing and raising lifters

		XS	S	м	L	XL
	Α	260	260	330	360	360
Stand Assist	В	840	840	895	950	1020
	С	900	950	1170	1270	1810
Transfer Stand Assist Same dimensions as Stand Assist plus "D"	D	-	965	1060	1160	1260



В\$

▶ Size	XS	S	м	L	XL	XXL
Safe Working Load (kg)	200 kg	200 kg	200 kg	200 kg	250 kg	300 kg

+44 1656 776222 uk@invacare.com www.invacare.co.uk www.invacare.ie

Invacare UK & Ireland Unit 4 Pencoed Technology Park Bridgend CF35 5AQ

